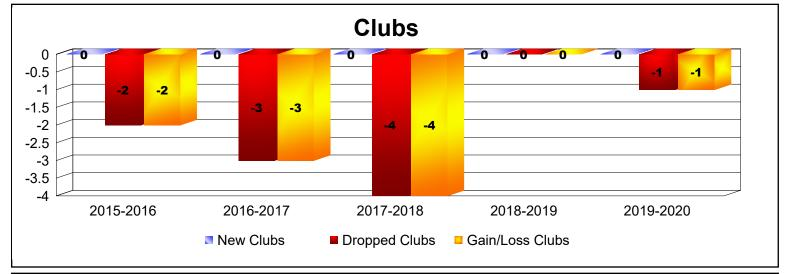
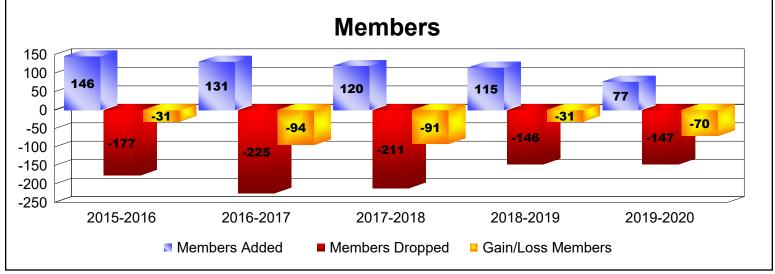
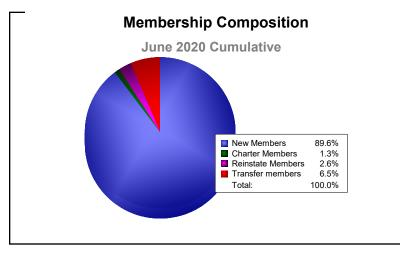
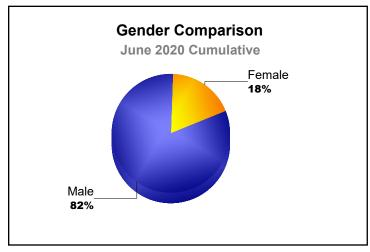
District 1 M As of June 2020 Cumulative

Year	New Clubs	Dropped Clubs	Gain/ Loss Clubs	New Members	Charter Members	Reinstate Members	Transfer Members	Total Member Added	Total Members Dropped	Gain/ Loss Members
2015-2016	0	-2	-2	139	0	5	2	146	-177	-31
2016-2017	0	-3	-3	110	1	19	1	131	-225	-94
2017-2018	0	-4	-4	96	4	12	8	120	-211	-91
2018-2019	0	0	0	113	0	1	1	115	-146	-31
2019-2020	0	-1	-1	69	1	2	5	77	-147	-70
Average	0	-2	-2	105	1	8	3	118	-181	-63









MBR0065 Page 1 of 1 7/7/2020 3:43:18AM